
HOW TO DRAW A Grown





Auckland ZOO


HOW TO an Elephanian E


Use a pencil to sketch out simple shapes

2 Create a rough outline








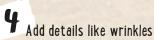


Iidy up the outline



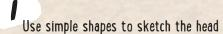


5 Add colour



Auckland ZOO







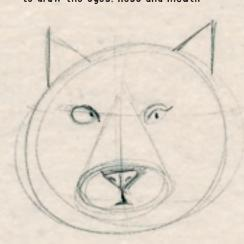
3 Tidy up the outline



Fill in the details



2 Divide the face vertically, then into thirds horizontally. Use these lines as a guide to draw the eyes, nose and mouth



4 Add colour



HOW TO DRAW

